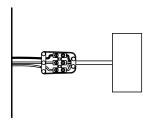
EBB&FLOW

Technical information

Rowan Wall Lamp Ø15,5

IP20

E14, max 25W



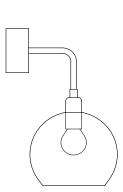
This lamp must be fitted and installed by a qualified electrician to avoid hazard.

In some countries, electrical installation work may only be carried out by an authorised electrical contractor.

Contact your local electricity authority for advice.

The main voltage written in the technical information shall not be exceeded.

For any questions about your EBB & FLOW product, please contact your local dealer or info@ebbandflow.dk.



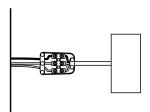
EBB&FLOW

Technical information

Rowan Wall Lamp Ø15,5

IP20

E14, max 25W



This lamp must be fitted and installed by a qualified electrician to avoid hazard.

In some countries, electrical installation work may only be carried out by an authorised electrical contractor.

Contact your local electricity authority for advice.

The main voltage written in the technical information shall not be exceeded.

For any questions about your EBB & FLOW product, please contact your local dealer or info@ebbandflow.dk.

