

# Yard Furniture

Open shelving furniture for Yard washbasins



## Why are we bringing this novelty to the market?

- By introducing the Yard furniture, we aim to support the sales of washbasins from this series.
- We will offer customers an additional installation option for Yard washbasins with the bonus of extra storage space in the bathroom.
- We are filling the gap in the Yard washbasin range by offering the possibility of combining it with furniture, something that was previously missing, providing customers with a comprehensive solution for their bathrooms.



# Design of the Yard open shelving furniture



# New open shelving furniture with Yard washbasin



#### Yard Furniture

- The shelving system with steel legs provides ample storage space for the bathroom without appearing bulky. Easy access to essential items such as towels or cosmetics enhances user comfort.
- Thanks to the thoughtful design with two shelves following the rounded lines of the Yard washbasins, it brings a subtle contrast to the right angles of the other bathroom furniture.
- An elegant and practical feature is the slight overhang of the top part of the metal legs, which also serves as a towel holder.

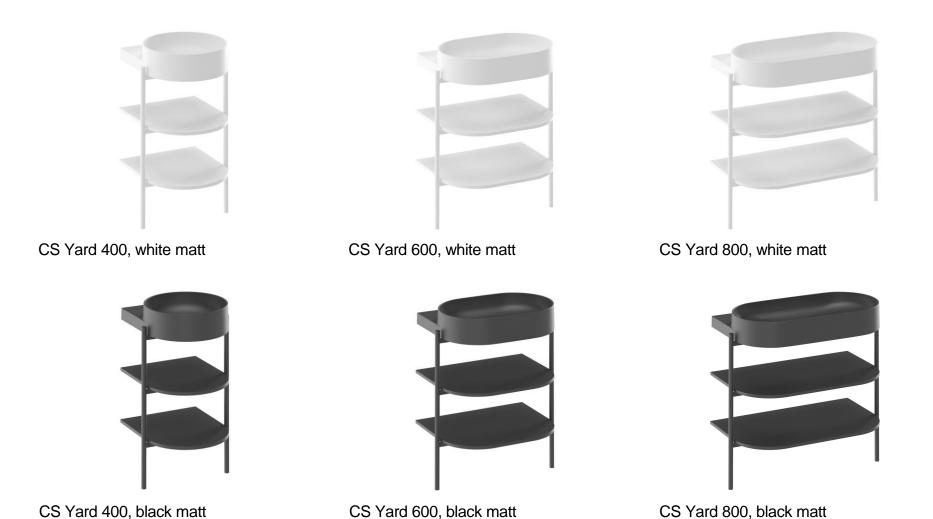


#### Yard Furniture

- The subtle shape of the entire structure highlights the colour scheme. In contrast with the white washbasin, the coloured furniture acts as a vibrant accent in the bathroom, while the monochromatic design of both the washbasin and the shelving structure creates an elegant and sophisticated impression.
- The available colour options matte white and matte black – meet current interior design trends, making it easy to integrate into various bathroom styles.



# Open shelving Yard furniture





#### CS Yard 400



#### CS Yard 400

| Shelf material         | impregnated MDF board  |  |
|------------------------|--|--|
| Construction material  | metal  |  |
| Colour option          | white matt, black matt   |  |
| Dimensions (W × D × H) | 468 × 495 × 765 mm   |  |
| Warranty               | 5 years  |  |
| Packaging              | construction and shelves in one package, supplied disassembled |  |
| Installation           | according to the assembly instructions                         |  |
|                        |  |  |

### CS Yard 600



#### CS Yard 600

| Shelf material         | impregnated MDF board  |  |
|------------------------|--|--|
| Construction material  | metal  |  |
| Colour option          | white matt, black matt   |  |
| Dimensions (W × D × H) | 668 × 495 × 765 mm   |  |
| Warranty               | 5 years  |  |
| Packaging              | construction and shelves in one package, supplied disassembled |  |
| Installation           | according to the assembly instructions                         |  |
|                        |  |  |

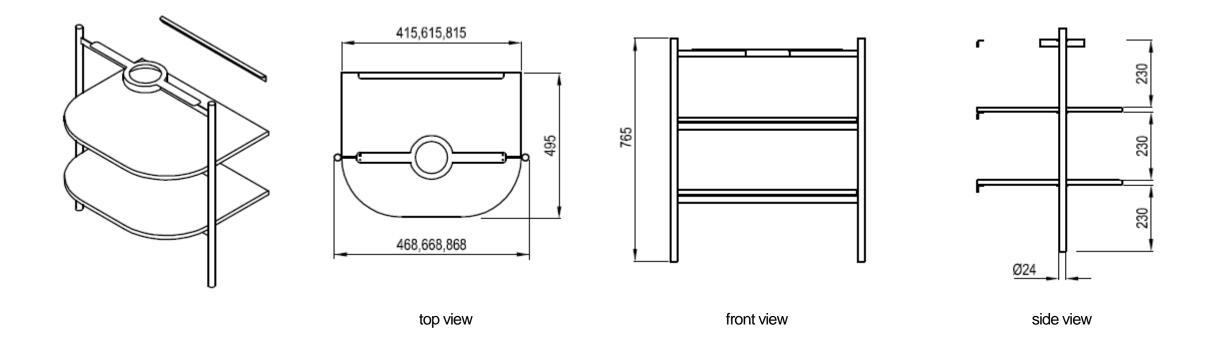
### CS Yard 800



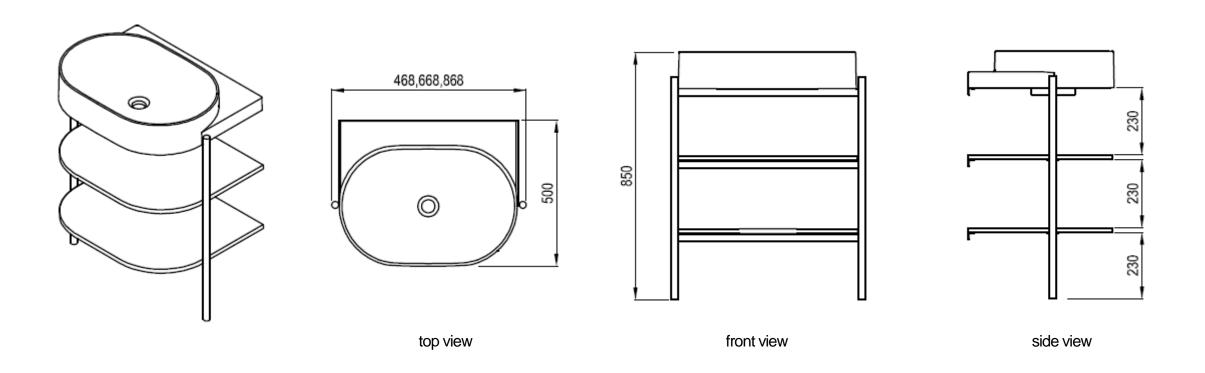
#### CS Yard 800

| Shelf material         | impregnated MDF board  |  |
|------------------------|--|--|
| Construction material  | metal  |  |
| Colour option          | white matt, black matt   |  |
| Dimensions (W × D × H) | 868 × 495 × 765 mm   |  |
| Warranty               | 5 years  |  |
| Packaging              | construction and shelves in one package, supplied disassembled |  |
| Installation           | according to the assembly instructions                         |  |

# Technical drawings – furniture without washbasin

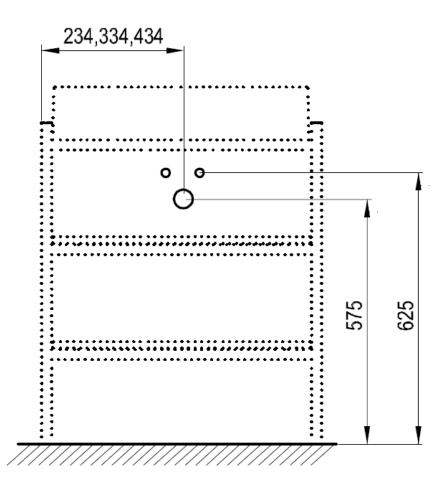


## Technical drawings – furniture with washbasin



#### Construction readiness

 For a smooth furniture installation and seamless connection of the necessary accessories to the washbasin, it is essential to follow the recommended construction readiness.



#### Product table

| Product                 | Availability  |
|-------------------------|---|
| CS Yard 400, white matt | 11 / 2024   |
| CS Yard 600, white matt | 11 / 2024   |
| CS Yard 800, white matt | 11 / 2024   |
| CS Yard 400, black matt | 11 / 2024   |
| CS Yard 600, black matt | 11 / 2024   |
| CS Yard 800, black matt | 11 / 2024   |
|                         | CS Yard 400, white matt CS Yard 600, white matt CS Yard 800, white matt CS Yard 400, black matt CS Yard 600, black matt |

### Visualizations





#### Visualizations





#### Visualizations

Visualizations will be available after the products are launched in the RAVAK database at

https://docs.ravak.eu

Please use the following login credentials:

Username: ravak

Password: visu2020





## Thank you for your attention

RAVAK a. s.
Obecnická 285
261 01 Příbram I
+420 318 427 111
info@ravak.com
ravak.com

Thinking bathroom? Think ravak<sup>®</sup>